

Vocal Music Virtual Learning

8th Grade Choir Music Theory

April 20, 2020



Lesson: 4/20/20

Objective/Learning Target:

Identify Lines and Spaces on the Treble Clef



Warm Up: Practice Drawing the Treble Clef




Lets review!


Identifying notes on the Treble Clef



Identifying Notes on the Treble Clef



E G B D F





How to Remember

If you have trouble remembering the note names for the lines and spaces, you can use the following acronyms:

Lines: Every Good Boy Does Fine


Spaces: spells the word FACE

The goal is to be able to recognize these notes quickly. Repetition is key!



Lets Practice!

Please identify the letter names for each of the notes below. Remember, if you have trouble, use the acronyms!





Answers:

E, A, F, G, D, F, C



Extra Practice

Please use the website below to do some extra practice. If you feel good about identifying the treble clef lines and spaces, turn on challenge mode and see how many you can get right in a minute!

Music Theory Practice

If the site is not setup correctly, you can change the settings by clicking on the gear in the top right corner. You may need to adjust the clefs included, as well as the note range (should be top line to bottom line only at this time).



Extra Practice

Teoria is another good site for extra practice. It's pretty comprehensive, and offers in depth knowledge into many music theory topics. The reading music section is helpful for this topic, but there are many other topics to explore.

Teoria Theory Practice